
PRESQUE ISLE PLAZA

RETAIL PROPERTY



SAMPSON·MORRIS GROUP

RETAIL PROPERTY



LOCATION DESCRIPTION

Prime retail space located on a lit intersection high traffic retail corridor in Plum Borough. Located on the border of Allegheny & Westmoreland Counties - Easy access to PA Turnpike & 376 Parkway East

Space can be modified to fit your retail needs.

PROPERTY HIGHLIGHTS

- Zoned HC (Highway Commercial)
- Retail Plaza
- Located along Route 286
- Minutes from PA Turnpike and 376 Parkway East
- Healthy tenant mix

DEMOGRAPHICS	1 MILE	3 MILES	5 MILES
Total Households	3,045	12,410	27,086
Total Population	7,760	31,338	68,095
Average HH Income	\$76,351	\$82,468	\$83,475

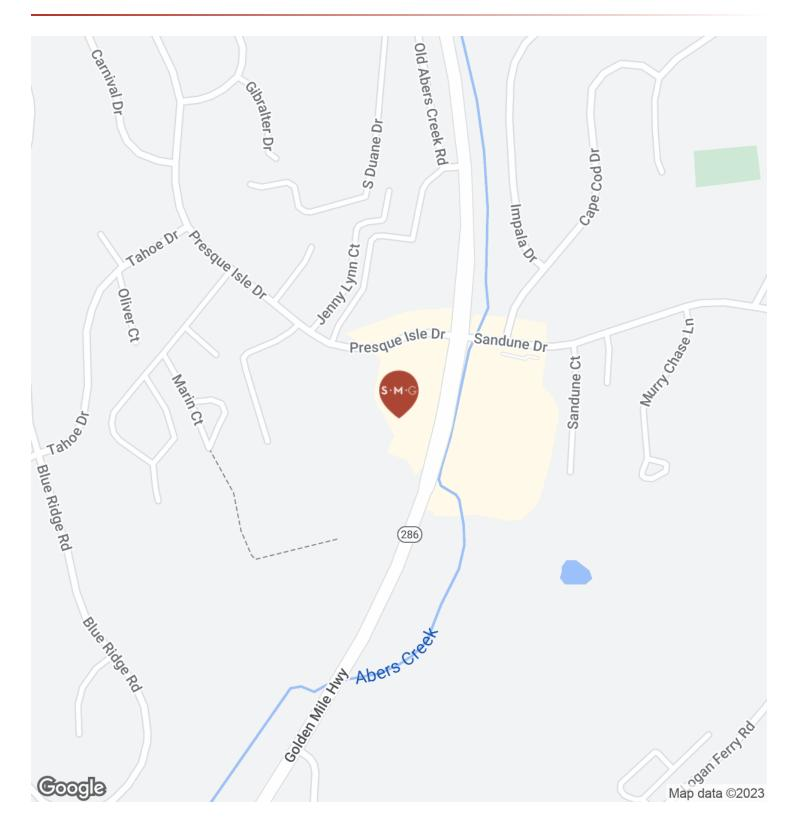
RETAIL PROPERTY





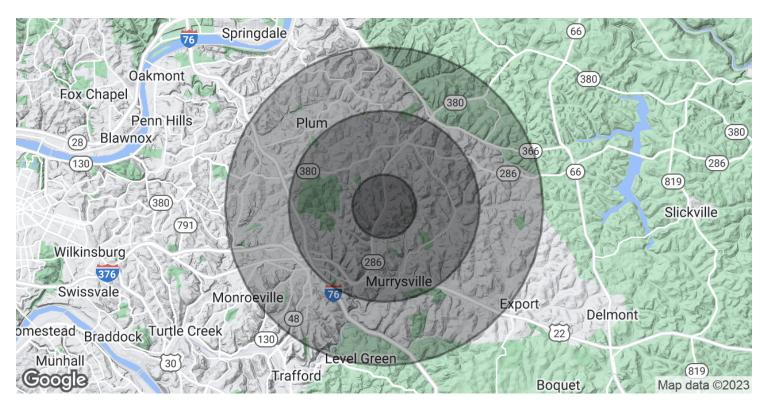
SAMPSON·MORRIS GROUP

RETAIL PROPERTY



CLAYTON MORRIS Vice President of Development and Leasing 412.374.1060 cmorris@sampsonmorrisgroup.com

RETAIL PROPERTY



POPULATION	1 MILE	3 MILES	5 MILES
Total Population	7,760	31,338	68,095
Average Age	38.0	43.7	44.4
Average Age (Male)	36.5	41.9	42.6
Average Age (Female)	38.6	44.8	45.8
HOUSEHOLDS & INCOME	1 MILE	3 MILES	5 MILES
Total Households	3,045	12,410	27,086
# of Persons per HH	2.5	2.5	2.5
Average HH Income	\$76,351	\$82,468	\$83,475
Average House Value	\$132,754	\$171,287	\$183,692

* Demographic data derived from 2020 ACS - US Census