

## **510 SECO ROAD** MONROEVILLE, PA 15146

#### **INDUSTRIAL PROPERTY**



#### LOCATION DESCRIPTION

Monroeville Business Park was built with the office flex user in mind. Some building highlights include a great location, dock high & drive-ins possible throughout the park, multiple tenants and abundant parking with easy truck access from both I-376 and I-76 PA Turnpike.

DEMOGRAPHICS	1 MILE	3 MILES	5 MILES
Total Households	1,839	16,807	47,660
Total Population	4,468	40,620	111,667
Average HH Income	\$70,738	\$68,431	\$66,653


#### PROPERTY HIGHLIGHTS

- Zoned M-1 (Planned Industrial)
- Dock high and Drive-In Possible
- Healthy tenant mix
- Abundant parking
- 1/4 Mile to I-376 Parkway East
- 1/4 Mile to I-76 PA Turnpike

#### **CLAYTON MORRIS**

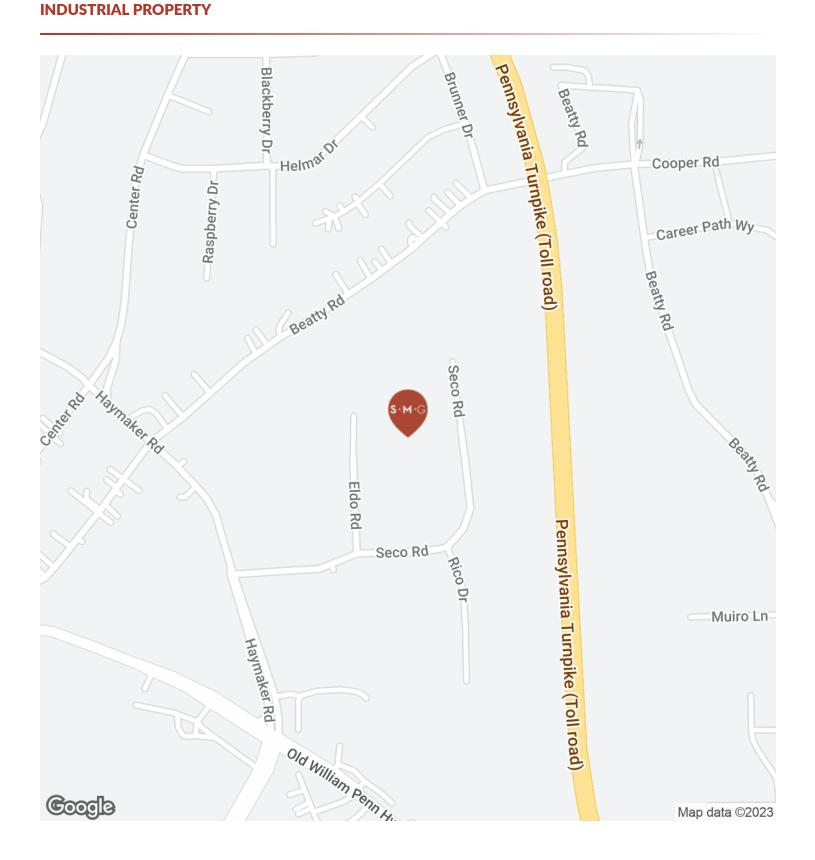
# 510 SECO ROAD MONROEVILLE, PA 15146

**INDUSTRIAL PROPERTY** 



#### **CLAYTON MORRIS**

## **510 SECO ROAD** MONROEVILLE, PA 15146

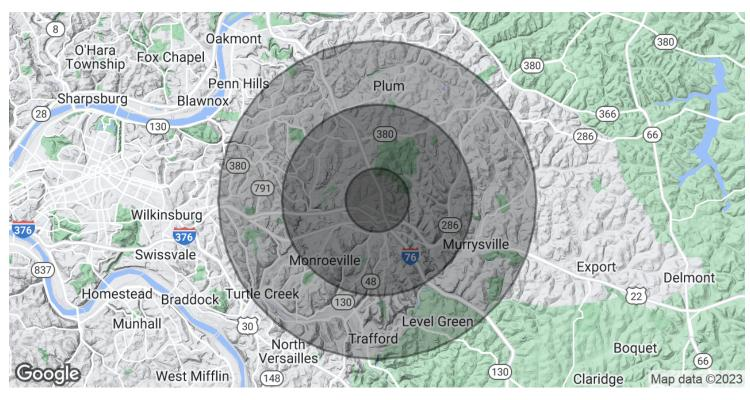


#### **CLAYTON MORRIS**

### **510 SECO ROAD**

#### **MONROEVILLE, PA 15146**

#### **INDUSTRIAL PROPERTY**



POPULATION	1 MILE	3 MILES	5 MILES
Total Population	4,468	40,620	111,667
Average Age	45.8	43.7	44.0
Average Age (Male)	42.5	41.6	41.9
Average Age (Female)	48.6	45.6	46.1
HOUSEHOLDS & INCOME	1 MILE	3 MILES	5 MILES
Total Households	1,839	16,807	47,660
# of Persons per HH	2.4	2.4	2.3
Average HH Income	\$70,738	\$68,431	\$66,653
Average House Value	\$136,554	\$143,960	\$136,185

<sup>\*</sup> Demographic data derived from 2020 ACS - US Census